



#### **Key Indices Update**

Indices	Close	Change (%)
Nifty	20997.10	0.13 🗷
Sensex	69928.53	0.15 🗷
Midcap	44729.15	0.74 🗷
Smallcap	14525.65	0.84 7

#### Trend Strength Indicator

Nifty 50 Stocks above 200 EMA	NSE Advance / Decline
48	1505/1038

#### Key Data

Data	Current	Previous
Dow Jones	36,404.9	36,247.9
U.S. Dollar Index	104.10	103.96
Brent Crude (USD/BBL)	76.10	75.93
US 10Y Bond Yield (%)	4.24	4.24
India 10Y Bond Yield (%)	7.28	7.27

#### Sectoral Data

Sector	Close	Change (%)
Banking	47284.25	0.05 🗷
Auto	17866.65	0.55 🗷
Energy	32003.60	0.34 7
Finservice	22396.25	0.05 7
FMCG	54011.75	0.70 🗷
IT	33496.30	0.31 🗷
Media	2425.45	1.23 🗷
Metal	7447.00	1.14 7
Pharma	16024.40	لا 88.0
Realty	744.85	0.83 7

#### FIIs F&O Data

Sector	Buy/Sell	Change in OI
Index Futures	-233.55	2.07%
Index Options	-19522.79	9.14%
Stock Futures	272.9	-0.98%
Stock Options	-210.59	4.74%

#### FII & DII Cash Segment (₹ in cr)

Category	Amount	MTD	YTD	
FII	1261	12136	-35138	
DII	-1033	4741	175120	

**Fundamental** 

Refer Page 02

DEC 12, 2023

Stock for Investment

Stock Name	Sector	*CMP (₹)	TP (₹)	Upside (%)

HAVELLS Consumer Electricals 1,345 1,551

1 15.3% \*CMP as on Dec 11, 2023

#### **Top News**

- + Infosys announced Mr Nilanjan Roy has resigned from its position of Chief Executive Officer (CFO).
- + Dixon Technologies announced its subsidiary Padget Electronics has been awarded a manufacturing contract by Lenovo.

**Technical** 

Refer Page 03-04

- + Nifty made a subdued start to the week and ended almost unchanged.
- Mixed trend on the sectoral front kept the traders busy wherein metal, realty and PSU banking were in the limelight
- + Seeing consolidation in Nifty with a positive bias with an immediate support base around the 20,700-20,800 zone.
- + Stock of the Day- ASIANPAINTS.

#### **Derivatives**

Refer Page 05-06

- + **No major activity** by FIIs in the futures segment and neither did OI in Nifty & Banknifty futures changed much.
- + After 2 days of decline, some **rise** in IVs, Nifty @ 12% & Banknifty @ 15.1%.
- Noticeable OI addition seen in Nifty Near the Money options; PCR
  OI at 1.14.
- + Long formation seen in **ULTRACEMCO**, **CUMMINSIND**, **MOTHERSON**, **JINDALSTEL** & **NAUKRI**.
- + Shorts formed in CANFINHOME, HINDPETRO, BPCL, HINDUNILVR & INDIACEM.





## **Fundamental**

## Top **News**

01

Infosys announced Mr Nilanjan Roy has resigned from its position of Chief Executive Officer (CFO) who will serve in his position till 31st March, 2024. Further, it announced the appointment of Mr Jayesh Sanghrajka will be appointed as CFO of the company from 1st April, 2024. Mr Jayesh Sanghrajka is Chartered Accountant and has spent over 18 years at Infosys across two stints and has performed various leadership roles.

02

**Dixon Technologies** announced its **subsidiary Padget Electronics** has been awarded a **manufacturing contract** by **Lenovo**, a Chinese multinational company for **manufacturing IT Hardware products**. These products include; Laptops and Notebooks **under** the **PLI Scheme Initiative 2.0** and is subject to signing a definitive agreement in the due course.

03

Rail Vikas Nigam reported it JV RVNL (51%) - URC(49%) has emerged as Lowest Bidder (L1) for Part design and construction of elevated viaduct, 5 elevated metro rail stations and ramp for Indore Metro Rail Project in Madhya Pradesh. The project is worth Rs 543 Cr which is to be executed within ~1,092 days.

04

**DLF** announced is **Mr Vivek Anand** has resigned from his position of **Chief Financial Officer (CFO)** after his 4 years of service. The company's MD **Mr Ashok Kumar Tyage**, who earlier served as CFO will **now over look** the responsibility of group **finance**, **IT** and **secretarial functions** along with his current responsibilities.

05

Fedbank Financial Services announced its consolidated Q2FY24 total income at Rs 3,980 Cr up by 36% YoY. Net interest income grew by 29% YoY to Rs 2,073 Cr with a Net Interest Margin of 9.5%. Disbursements grew by 28% YoY to Rs 2,933 Cr while PAT was reported at Rs 578 Cr, up by 25% YoY. GNPA/NNPA stood at 2.3%/1.8%.

#### Stock for Investment

#### Havells India Ltd.

Stock Symbol	HAVELLS
Sector	Consumer Electricals
*CMP (₹)	1,345
Target Price (₹)	1,551
Upside %	15.3%
*CMP as on Dec 11, 2023	

- + Havells has presence across a wide spectrum of industrial & domestic products such as wires & cables, fans and home appliances. Besides, it acquired Llyod business in 2017 which has healthy contribution in its revenue at ~21% as of H1FY24.
- + Its Q2FY24 revenue grew at a moderate pace of 6% YoY, impacted by lower demand in wires and other segments. EBITDA was Rs 372 Cr, up by 29.8% YoY with a margin of 9.5% which improved by 175bps YoY. PAT was reported at Rs 249 Cr, up by 33.8% YoY.
- + The company aims to increase its capacity and gain market share for its Llyod AC business over coming years. Additionally, it is expanding its capacity in the industrial cables segment which will further add to the revenue growth.
- + It's expected to benefit from stable commodity prices while seasonality of products and pick-up in consumer discretionary shall enable the company to post healthy revenue and margin expansion.
- + Financially, we estimate its revenue/EBITDA/PAT to grow at a CAGR of 14.2%/30.4%/34.7% over FY23-25E and maintain a Buy rating with a target price of Rs. 1,551.





**R2** 

21200

## **Technicals**

## Inching gradually higher. Stay focused on stock selection.

NIFTY	S1	\$2	R1
20997.10 727.70 (0.13%)	20880	20740	21100



Nifty made a subdued start to the week and ended almost unchanged.

- + Mixed trend on the sectoral front kept the traders busy wherein metal, realty and PSU banking were in the limelight
- Seeing consolidation in Nifty with a positive bias with an immediate support base around the 20,700-20,800 zone.
- Traders should continue with a "buy on dips" approach and stay focused on stock selection.

BANKNIFTY	S1	<b>S2</b>	R1	R2
47314.25 752.25 (0.11%)	46850	46500	47500	47900



- Banking index remained lackluster and volatile throughout the day to close marginally higher.
- Mixed trend among banking the participants. Wherein ICICI bank, Indusind Bank and Kotak bank closed higher. Whereas Axis bank and HDFC bank remained subdued.
- After vertical surge, banking index is trading range bound from past five sessions.
- Maintain buy on dips approach and advice to accumulate private banks on dips.





#### **Technicals**

Stock of the day	Recom.	CMP (₹)	Range*	SL	Target
ASIANPAINTS	BUY 3300 CE	45.05	44-46	20	95



- + AsianPaints gradually inching higher from last over a month with rising volumes.
- + It has given a breakout from falling resistance trendline with strong noticeable volumes.
- Stock has registered a breakout from brief consolidation holding above its short term moving average i.e. 20 EMA.
- + We thus recommend creating longs through the Call option.

"	Name	Price	Price %
Stocks	CENTURYPLY	737.15	7.32 🗷
n St ap	KARURVYSYA	163.85	6.12 🗷
Momentum ! Midcap	NLCINDIA	192.70	5.62 7
ome 1	SWSOLAR	423.20	5.00 🗷
ž	BLS	296.30	4.72 🗷

Name	Price	Price %	
Nume	FIICE	FIICE /6	$^{2}$
JINDALSTEL	719.25	4.81 🗷	_ 0
NAUKRI	4882.95	2.89 🗷	ge Bı reak
GODREJCP	1043.10	2.11 🗷	nge Break Breakdow
VEDL	248.55	1.53 🗷	n (out,
COFORGE	5864.75z	1.41 7	

K s	Name	Price	Price %
Gainers	GMRINFRA	73.10	6.10 🗷
_	JINDALSTEL	719.25	4.81 7
F&O	POLYCAB	5691.95	4.50 🗷
വ	RBLBANK	276.70	3.36 🗷
Тор	TATAPOWER	333.65	3.12 7

Name	Price	Price %	Top
DRREDDY	5473.50	5.04 צ	ഗ
HINDPETRO	360.85	4.41 كا	F&O
CANFINHOME	755.65	4.40 كا	
LALPATHLAB	2561.75	צ 2.91	Losers
HINDCOPPER	182.85	ע 1.80	Ľ

	Name	Price	Price %
Bullish Charts	CUMMINSIND	2001.20	2.66 🗷
	GLENMARK	819.10	2.91 🗷
	GMRINFRA	73.10	6.10 🗷
	MGL	1178.90	2.00 🗷
	SAIL	100.80	2.75 🗷

Name	Price	Price %
HINDUNILVR	2503.65	لا 0.74
ICICIPRULI	537.45	1.12 🗵
LALPATHLAB	2561.75	צ 2.91
SBICARD	755.80	لا 0.55
SYNGENE	712.65	וא 1.45



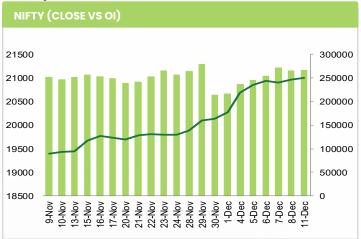


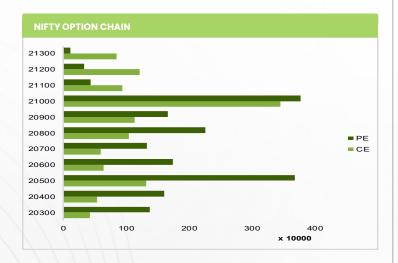
## **Derivatives**

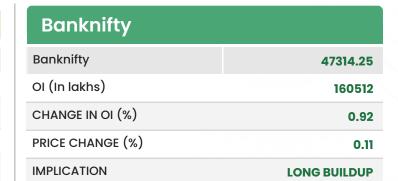
## Expect Further Consolidation; Stay Stock Specific Long.

Nifty	
Nifty	20997.10
OI (In contracts)	266877
CHANGE IN OI (%)	0.35
PRICE CHANGE (%)	0.13
IMPLICATION	LONG BUILDUP

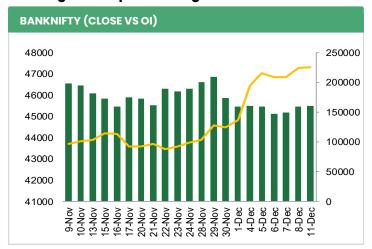
- Nifty futures closed above VWAP of 21,076 with no major change in Ol. Meaningful addition seen in Near the Money options.
- Index consolidated in a range and ended marginally higher. No change in OI was seen. A mixed participation from the sectoral front wherein METAL, REALTY & PSU BANKING posted gains. With a strong put base at lower levels, we believe the index might continue finding support around that however some profit taking can't be ruled out. It's Prudent to Play the Range: 20,850-21,100 being Stock Specific.

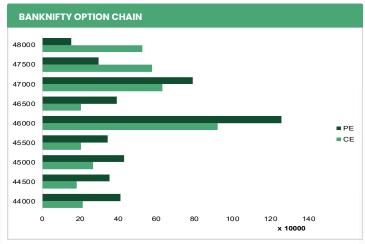






- + Banknifty futures closed below VWAP of 47,555 with marginal OI addition.47,300-400-500 straddle added plentiful OI.
- Index made new highs but witnessed some profit taking thereafter and finally ended on a flattish note. A mixed participation from the majors was seen wherein AXISBANK was the top loser. With meaningful activity in Near the Money options, some consolidation can't be ruled out. It's reasonable to Play the Range: 46,800-47,500 being Stock Specific Long.









## **Derivatives**

	Symbol	Price	Price %	OI	OI %
	ULTRACEMCO	9673.35	2.7	17004	16.8
	CUMMINSIND	2013.2	3.1	13064	11.0
)	MOTHERSON	97.55	2.1	14299	9.6
	JINDALSTEL	725.25	5.1	22656	9.5
	NAUKRI	4911.3	3.2	10308	8.0

Symbol	Price	Price %	OI	OI %
CANFINHOME	757.55	-4.7	6091	18
INDIACEM	271.4	-0.3	9043	17.9
HINDPETRO	363.05	-4.4	15648	10.2
BPCL	467.05	-1.0	20022	7.4
HINDUNILVR	2517.15	-0.7	36719	4.3

### Stock Dynamics

- ULTRACEMCO added longs for the 3rd consecutive session. Continue having a positive bias with a stop at 9350.
- CUMMINSIND traded on a positive note and added longs after breaking out of its consolidation. Look to ride the up move with a stop below 1950.
- + Holding above 95 levels, **MOTHERSON** continued to rise. Continue Buying the Dips for a move towards 100.
- Witnessing a surge in price, JINDALSTEL broke past key resistances and ended the day higher with significant rise in Ol. The stock looks poised to retest its all-time highs.
- + Facing rejection from higher levels above 800, **CANFINHOME** traded on a negative note. Look for fresh shorting below 745 levels only.
- INDIACEM traded without a clear direction while adding substantial OI. Keep an eye for a direction to emerge.
- Breaking below its consolidation range of 375, HINDPETRO added fresh shorts during the day. Do Sell on Rise.

Symbol	Price	Price %	OI	01%
•				
ADANIENT	2879.4	1.4	40692	4.0
ADANIPORTS	1039.0	1.1	63377	2.2
APOLLOHOSP	5564.9	-0.1	13357	-0.7
ASIANPAINT	3246.1	-0.1	28358	0.0
AXISBANK	1123.0	-1.3	67332	-2.0
BAJAJ-AUTO	6172.2	1.3	19060	2.8
BAJAJFINSV	1711.8	-0.3	18123	2.8
BAJFINANCE	7336.6	-0.2	56876	1.3
BHARTIARTL	1005.9	0.1	35109	-3.3
BPCL	467.1	-1.0	20022	7.4
BRITANNIA	4964.2	0.1	8844	0.1
CIPLA	1205.9	-1.4	16362	1.6
COALINDIA	355.4	0.7	26885	-0.5
DIVISLAB	3686.4	-0.5	14202	1.2
DRREDDY	5491.6	-5.0	22501	2.0
EICHERMOT	4049.6	-0.7	18780	-1.4
GRASIM	2090.8	0.7	20041	-0.4
HCLTECH	1379.4	0.5	19342	1.7
HDFCBANK	1656.3	-0.3	223818	-1.3
HDFCLIFE	675.4	0.3	15041	-0.3
HEROMOTOCO	3723.7	-0.3	12573	-1.1
HINDALCO	524.6	0.3	28919	2.1
HINDUNILVR	2517.2	-0.7	36719	4.3
ICICIBANK	1020.3	0.4	111202	-3.4
INDUSINDBK	1527.9	0.7	39969	0.9

Symbol	Price	Price %	OI	01%
INFY	1494.4	-0.3	67752	0.3
ITC	454.6	0.6	47628	-0.1
JSWSTEEL	849.1	0.6	21992	0.4
KOTAKBANK	1851.6	0.3	66535	-1.3
LT	3398.3	0.0	31159	-1.5
LTIM	5785.1	1.0	10444	-0.2
M&M	1659.3	-1.0	42659	-0.2
MARUTI	10593.2	-0.6	53547	1.4
NESTLEIND	25139.3	0.8	9296	-0.8
NTPC	288.4	0.7	35250	-0.2
ONGC	197.5	0.3	14762	2.6
POWERGRID	231.7	0.8	23764	-1.0
RELIANCE	2467.5	0.1	180736	-1.1
SBILIFE	1465.3	-0.3	7925	-2.9
SBIN	617.8	0.2	65281	2.4
SUNPHARMA	1245.8	0.5	23193	-0.6
TATACONSUM	953.8	0.1	9777	0.3
TATAMOTORS	724.7	0.8	44793	1.8
TATASTEEL	130.9	0.7	37987	3.2
TCS	3653.8	0.3	65990	-0.3
TECHM	1238.2	0.5	26249	-0.4
TITAN	3644.6	0.0	12741	0.9
ULTRACEMCO	9673.4	2.7	17004	16.8
UPL	604.4	2.9	23155	-2.2
WIPRO	422.4	-0.6	36053	1.7

Long Buildup





# **Research Team**

Name	Email ID
Siddarth Bhamre	siddarth.bhamre@religare.com
Ajit Mishra	ajit.mishra@religare.com
Manoj M Vayalar	manoj.vayalar@religare.com
Nirvi Ashar	nirvi.ashar@religare.com
Gaurav Arora	gaurav.arora3@religare.com
Akshay Tiwari	akshay.tiwari@religare.com
Abhijeet Banerjee	abhijeet.banerjee@religare.com
Gaurav Sharma	gauravsharma2@religare.com
Rohan Shah	rohan.shah@religare.com
Riddhika Mirajkar	riddhika.mirajkar@religare.com
Ashwani Harit	ashwani.harit@religare.com





## **Disclaimer**

Before you use this research report, please ensure to go through the disclosure inter-alia as required under Securities and Exchange Board of India (Research Analysts) Regulations, 2014 and Research Disclaimer at the following link: <a href="https://www.religareonline.com/disclaimer">https://www.religareonline.com/disclaimer</a>

Specific analyst(s) specific disclosure(s) inter-alia as required under Securities and Exchange Board of India (Research Analysts) Regulations, 2014 is/are as under:

Statements on ownership and material conflicts of interest, compensation—Research Analyst (RA) [Please note that only in case of multiple RAs, if in the event answers differ inter-se between the RAs, then RA specific answer with respect to questions under F(a) to F(j) below, are given separately]:

S. No.	Statement		wer
		Yes	No
	I/we or any of my/our relative has any financial interest in the subject company? [If answer is yes, nature of Interest is given below this table]		No
	I/we or any of my/our relatives, have actual/beneficial ownership of one percent. or more securities of the subject company, at the end of the month immediately preceding the date of publication of the research report or date of the public appearance?		No
	I/we or any of my/our relative, has any other material conflict of interest at the time of publication of the research report or at the time of public appearance?		No
	I/we have received any compensation from the subject company in the past twelve months?		No
	I/we have managed or co-managed public offering of securities for the subject company in the past twelve months?		No
	I/we have received any compensation for brokerage services from the subject company in the past twelve months?		No
	I/we have received any compensation for products or services other than brokerage services from the subject company in the past twelve months?		No
	I/we have received any compensation or other benefits from the subject company or third party in connection with the research report?		No
	I/we have served as an officer, director or employee of the subject company?		No
	I/we have been engaged in market making activity for the subject company?		No

Nature of Interest if answer to F(	a)	above is Yes:	Name(s	s) with S	3ignature(	s) (	of RA	.(s)
------------------------------------	----	---------------	--------	-----------	------------	------	-------	------

[Please note that only in case of multiple RAs and if the answers differ inter-se between the RAs, then RA specific answer with respect to questions under F(a) to F(j) above, are given below]

SS. No.	Name(s) of RA.	Signatures of RA	Serial Question of question which the signing RA needs to make a separate declaration / answer	Yes	No

Copyright in this document vests exclusively with RBL. This information should not be reproduced or redistributed or passed on directly or indirectly in any form to any other person or published, copied, in whole or in part, for any purpose, without prior written permission from RBL. We do not guarantee the integrity of any emails or attached files and are not responsible for any changes made to them by any other person.

No representations are being made about the performance or activities unless accompanied by data regarding performance, disclosures of all the risk factors, etc. and disclaimer that "Such representations are not indicative of future results